











# E140

# **FEATURES**

- · CONTINUOUS DUTY
- · HIGH FLOW RATE
- · HEAVY DUTY PUMP
- STURDY DESIGN

The E14O diesel transfer pump is versatile and suitable for different industries including automotive, agriculture, transportation, garages and construction. The E14O volumetric, self-priming vane pump for diesel transfer has a high seal and is reliable in conditions of use at low temperatures. With its solid and resistant body, the E14O is an easy to install diesel transfer pump, suitable for use in diesel dispensers and fixed fuel transfer systems, as well as other industrial applications. The compact cast iron structure makes the E14O electric pump the perfect system for performance and reliability.

#### **PERFORMANCE**









E140

PACKAGING												
	WEIGHT		F	N. BOXES / EUROPALLET								
CODE	KG	LBS	ММ	INCH	PCS/BOX	×						
F00395060	18	40	350X250X300	14X1OX12	1	60	72					
F00395050	18	40	350X250X300	14X1OX12	1	60	72					













TANK MONITORING

HOSE REEL

ACCESSORIES

MERCHANDISE

















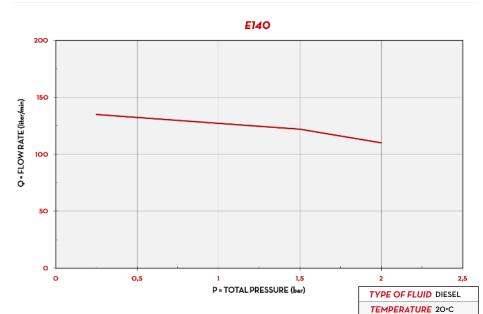








#### CHART



# IN THE BOX

- E140 PUMP
- INSTRUCTION MANUAL

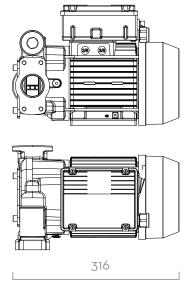
#### **DETAILS**

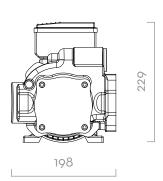






## **DIMENSIONS**





### MATERIALS

- BODY: CAST IRON
- ROTOR: SINTERED STEEL
- · VANES: TECHNOPOLYMER
- SEAL: VITON
- SHAFT: STEEL

# Dimensions expressed in millimeters

TECHNICAL DATA											
CODE	DESCRIPTION	FLUIDS TYPE	FLOW RATE		VOLTAGE		DUTY CICLE		INLET	OUTLET	
			L/MIN	GPM	AC VOLT/HZ	POWER WATT	AMP. MAX.	CONTINUOUS	RPM	BSP	
F00395060	E 14O 25O/5O	0	140	37	250/50	1150	5	S1	1450	1" 1/4	1"
F00395050	E 14O 23O/5O	D	140	37	230/50	1150	5	S1	1450	1" 1/4	1"